


# girl scouts of eastern pennsylvania

Daisy Virtual Troop Meeting
Daisy Rose Petal: Make the World a
Better Place

- On the right side of your screen, there is a control panel. You should see a microphone, a video camera and a chat bubble.
- When we sing together, you will want to click on your microphone so it is green. Then everyone will be able to hear you.
- If you have a webcam, clicking on it will let everyone else in the meeting see you too.
- The Chat Log looks like a cartoon thought bubble...see it underlined in red? You can type questions or comments into the chat log and everyone will be able to see what you are asking or saying.



## Make the World a Better Place What are we going to do today?

Opening: Girl Scout promise and The Girl Scout Law

Petal Earning: Rosie's Story: A Better Beach for Everyone

Recyclable Craft: Making a Kazoo


Prepare for home Activity: Let's Recycle Sorting Game

Closing: I'm a Daisy Girl Scout Song Girl Scout Wishes for Others


## What are we going to need today?

Supplies Needed to make your Kazoo

- 1. One empty toilet paper roll
- 2. One piece of wax paper
- 3. One rubber band
- 4. Stickers and markers
- 5. Safety scissors



Materials you will need for Recyclable activity at home: (Please ask your parent's permission first) **4 Plastic Bags** Marker to write on the Bags Recyclable Items **Examples of Recyclable items:** plastic bottles/tuna cans/newspapers/banana peels



#### **Our Girl Scout Promise!**



On my honor, I will try: to serve God and my country, to help people at all times, and to live by the **Girl Scout Law** 

#### The Girl Scout Law:

I will do my best to be

honest and fair, friendly and helpful, considerate and caring,

courageous and strong, and

responsible for what I say and do,

and to respect myself and others,

respect authority,

use resources wisely,


make the world a better place, and

be a sister to every Girl Scout.





## Our Girl Scout Law!

## Todays' Petal Earning: Make the World a Better Place

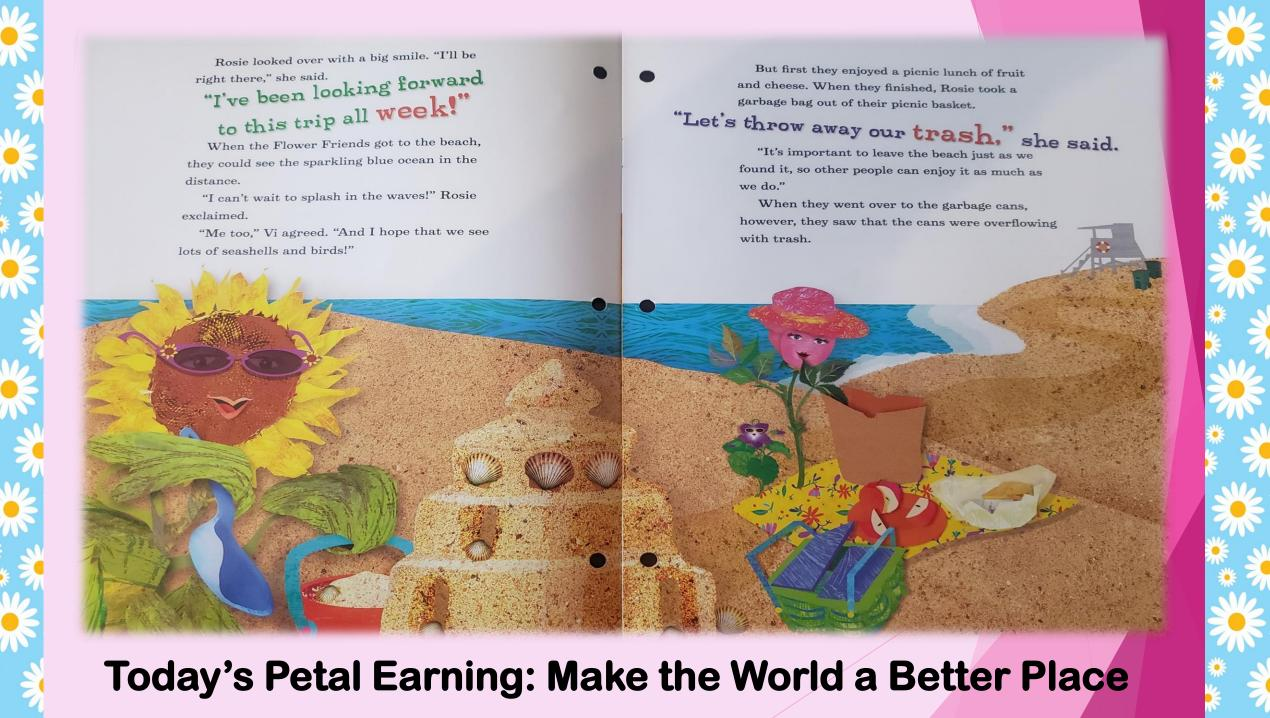


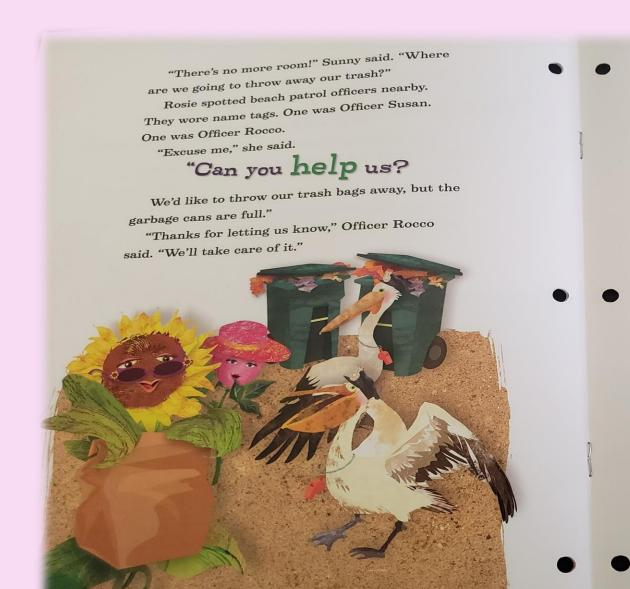






Today's Petal Earning: Make the World a Better Place







A few minutes later, the officers came back with a few empty garbage cans.

"Here you go," they said. "We're glad that people throw their trash away, but what would really help is if people could use less paper and plastic in the first place. Or if they could carry their trash out with them."

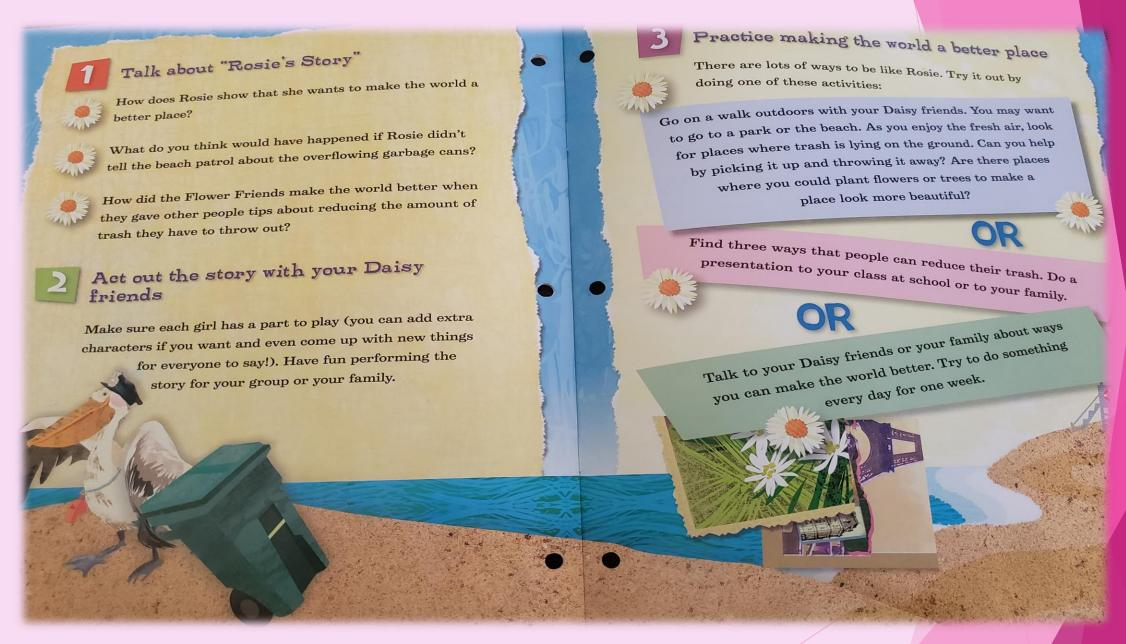
"You're right," Rosie said.

"How could we help make that happen?"

#### Today's Petal Earning: Make the World a Better Place



Today's Petal Earning: Make the World a Better Place



Today's Petal Earning: Make the World a Better Place

#### Recyclable Craft




#### Supplies Needed to make your Kazoo

- 1. One empty toilet paper roll
- 2. One piece of wax paper
- 3. One rubber band
- 4. Stickers and markers
- 5. Safety scissors











#### **Directions**

- Color and decorate the empty roll with markers and stickers. (If you do not finish decorating, you can finish after the meeting)
- Cut a circle of the wax paper and have a little extra to cover and wrap one end of the roll
- Wrap a rubber band tightly around the wax paper at the end of the roll



## 1. Finally, blow into the Kazoo and make many fun sounds!!



## Activity: Let's Sort Recyclables At Home



#### Items you will need to sort your recyclables at home

- 1. Find 4 empty bags for sorting the recyclables
- 2. Label the bags with a marker

Bag#1: Aluminum

Bag#2: Paper

Bag#3: Plastic

Bag#4: Compost







**Activity: Let's Sort Recyclables** 

#### **Directions:**

Place your 4 labeled empty bags in your kitchen. Once you collect your empty recyclable items, place them in the correct labeled bag. Does anyone have items to put into their bags? Continue to fill up the bags throughout the day, replacing them with a new labeled bag, once they are full. Then, help your parents sort them into the correct recycling bins to place outside for trash day. Ask you family members to join in with the activity if they desire.

## Activity: Make the World a Better Place Worksheet









## Earning Your Petal

#### Now Let's Try: I'm a Daisy Girl Scout Song



• (To the tune of "I'm a Little Teapot")

I'm a Girl Scout Daisy, Take a look at me. (thumbs point to themselves)
I'm a Girl Scout Daisy, happy as can be. (thumbs point to themselves)
We're having fun and sharing, each and every day. (Arms around shoulders of girl beside them, sway side to side)

I'm a Girl Scout Daisy, Hip Hip, Hurray! (thumbs point to themselves, then right fist in air on hip, hip hurray!)

I'm a Girl Scout Daisy, take a look at me. (thumbs point to themselves)

I'm a Girl Scout Daisy, happy as can be. (thumbs point to themselves)

I'm going on a journey, with friends along the way. (Arms around shoulders of girl beside them, sway side to side)

I'm a Girl Scout Daisy, Hip, Hip, Hurray! (thumbs point to themselves, then right fist in air on hip, hip hurray!)

Closing:

Let's all make a Girl Scout wish for someone we know.

Thanks for joining us and we hope you come back for our next session!



Goodbye! Thank you for joining us. Please join us at the next virtual troop meeting!